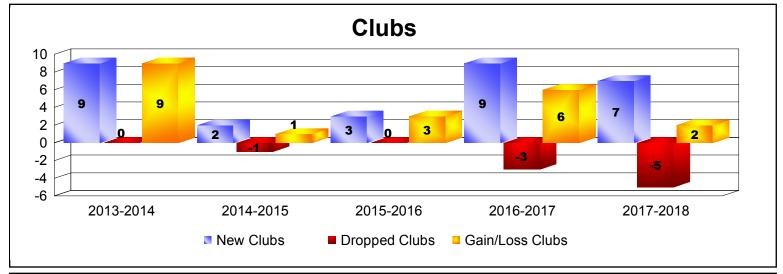
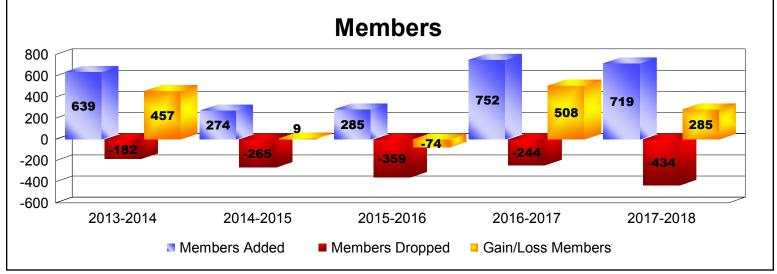
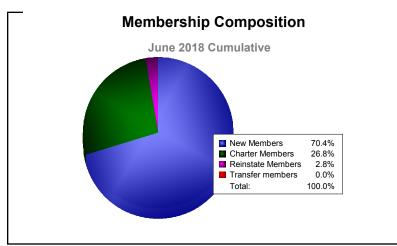
District 301 E

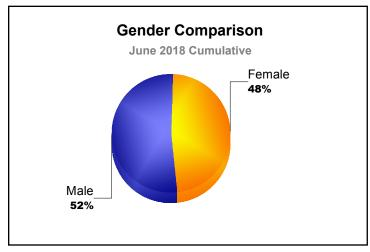
As of June 2018 Cumulative

Year	New Clubs	Dropped Clubs	Gain/ Loss Clubs	New Members	Charter Members	Reinstate Members	Transfer Members	Total Member Added	Total Members Dropped	Gain/ Loss Members
2013-2014	9	0	9	303	267	68	1	639	-182	457
2014-2015	2	-1	1	207	56	11	0	274	-265	9
2015-2016	3	0	3	185	89	8	3	285	-359	-74
2016-2017	9	-3	6	525	196	29	2	752	-244	508
2017-2018	7	-5	2	506	193	20	0	719	-434	285
Average	6	-2	4	345	160	27	1	534	-297	237









MBR0065 Page 1 of 1 8/27/2018 9:28:10AM